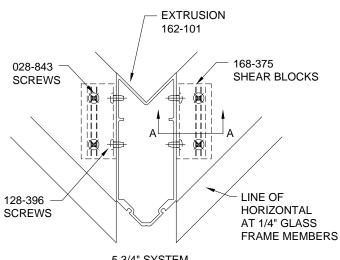
USE THESE INSTRUCTIONS IN CONJUNCTION WITH INSTALLATION INSTRUCTIONS 168-971

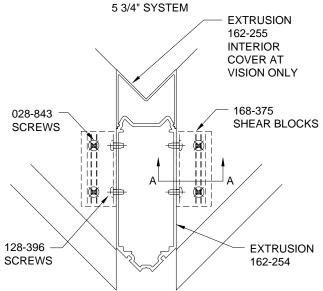
**REFERENCE INSTALLATION INSTRUCTIONS 168-971** SHEETS 4 & 8 FOR VERTICAL SPLICE APPLICATIONS.

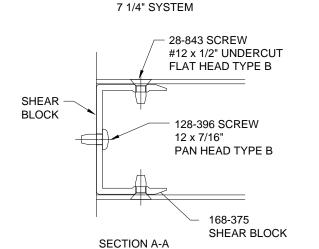
**GLAZING TEMPORARIES ARE NOT INCLUDED** FOR CORNER CONDITIONS.

### 90° OUTSIDE CORNER

SHEAR BLOCK ASSEMBLY

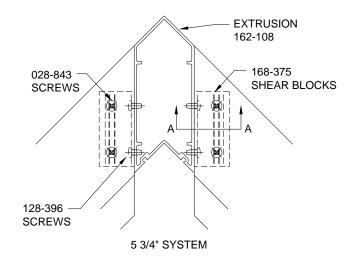


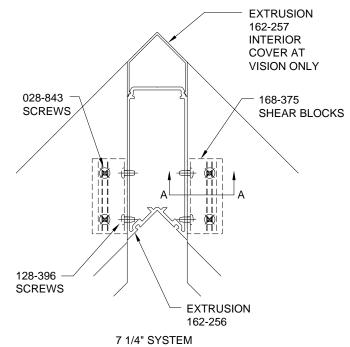




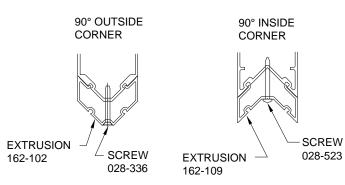
## 90° INSIDE CORNER

SHEAR BLOCK ASSEMBLY



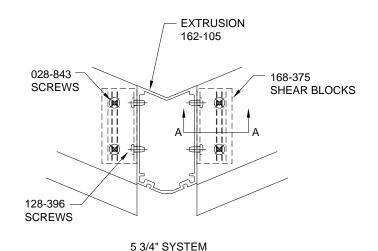


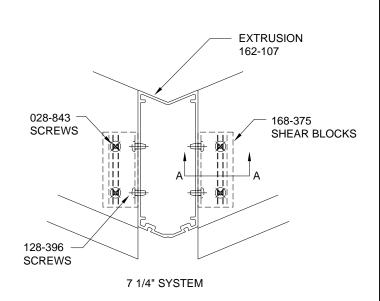
#### **SPANDREL ADAPTERS**



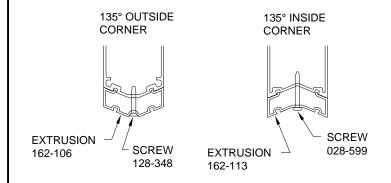
### 135° OUTSIDE CORNER

SHEAR BLOCK ASSEMBLY





#### **SPANDREL ADAPTERS**



## 168973 (SHEET 01 OF 03)

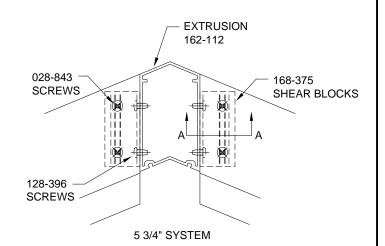
### CONFIDENTIAL AND PROPRIETARY INFORMATION KAWNEER COMPANY INC.

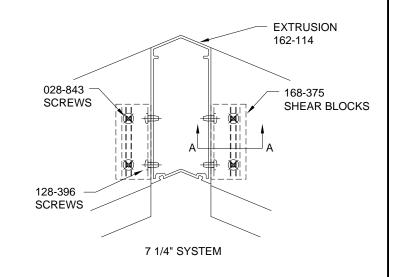
THESE DRAWINGS ARE THE SOLE AND EXCLUSIVE PROPERTY OF KAWNEER AND CONTAIN SENSITIVE, PRIVILEGED OR CONFIDENTIAL INFORMATION WHICH MAY BE USED ONLY FOR ITS BENEFIT. THE DISCLOSURE OF THESE DRAWINGS TO UNAUTHORIZED PERSONS IS STRICTLY PROHIBITED. THIS DOCUMENT AND ALL COPIES MUST BE RETURNED UPON DEMAND.

© COPYRIGHT KAWNEER COMPANY, INC., 2004

# 135° INSIDE CORNER

SHEAR BLOCK ASSEMBLY







1600 L·R SSG CORNER **INSTALLATION** Product Engineering & Development INSTRUCTIONS

95503-03 11/24/04

168973 (SHEET 01 OF 03)

