USE THESE INSTRUCTIONS IN CONJUNCTION WITH INSTALLATION INSTRUCTIONS 168-970

90° OUTSIDE CORNER

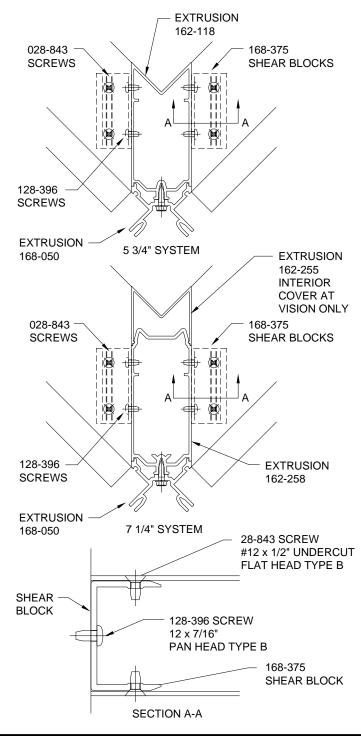
CORNER NOTES

STANDARD JOINT PLUGS AND SEALING METHODS ARE USED UNLESS NOTED OTHERWISE IN THE FOLLOWING DETAILS.

GASKETS, PRESSURE PLATES AND EXTERIOR COVERS ARE INSTALLED AND SEAL THE SAME AS SHOWN IN INSTRUCTIONS 162-970.

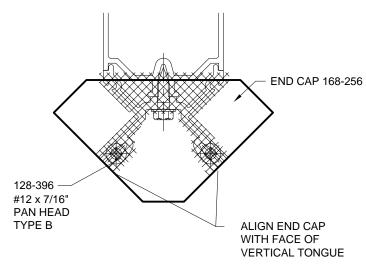
GLAZING TEMPORARIES ARE NOT INCLUDED FOR CORNER CONDITIONS.

SHEAR BLOCK ASSEMBLY

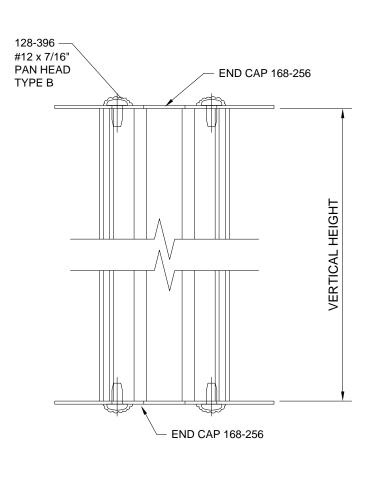


90° OUTSIDE CORNER

INSTALL HEAD AND SILL END CAPS WITH 128-396 FASTENERS INTO SCREW RACE. SET IN SEALANT.



APPLY SEALANT INTO SCREW RACE TO SEAL END OF FASTENER AT TOP AND BOTTOM. TOOL SEALANT AROUND ALL EDGES. SEAL OVER FASTENER HEAD.



90° OUTSIDE CORNER

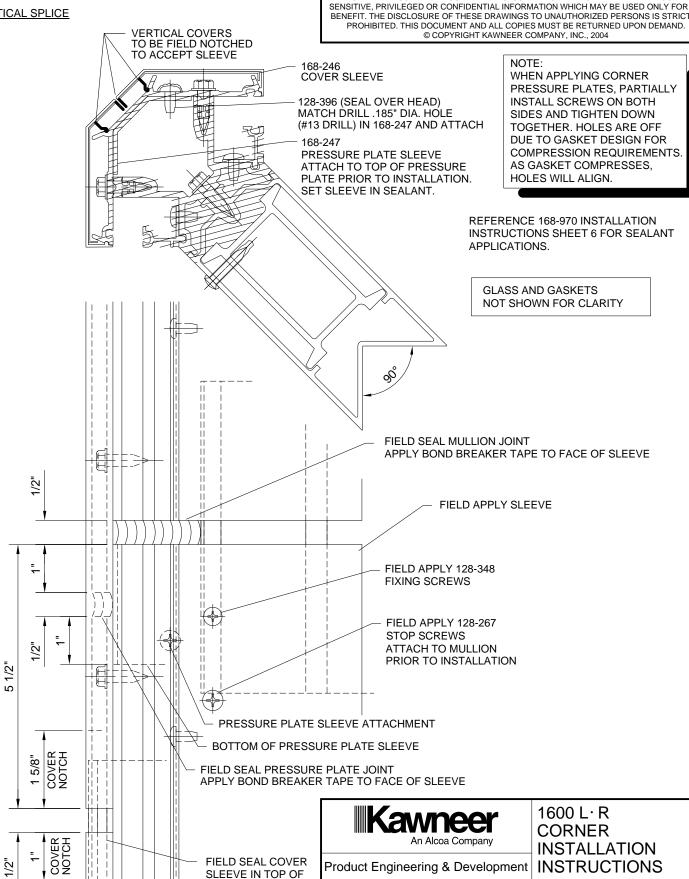
VERTICAL SPLICE

CONFIDENTIAL AND PROPRIETARY INFORMATION KAWNEER COMPANY INC.

168972 (SHEET 01 OF 01)

THESE DRAWINGS ARE THE SOLE AND EXCLUSIVE PROPERTY OF KAWNEER AND CONTAIN SENSITIVE, PRIVILEGED OR CONFIDENTIAL INFORMATION WHICH MAY BE USED ONLY FOR ITS BENEFIT. THE DISCLOSURE OF THESE DRAWINGS TO UNAUTHORIZED PERSONS IS STRICTLY PROHIBITED. THIS DOCUMENT AND ALL COPIES MUST BE RETURNED UPON DEMAND.

© COPYRIGHT KAWNEER COMPANY, INC., 2004



95503-05

11/28/05

168972 (SHEET 01 OF 01)

BOTTOM COVER